ENVIRONMENTAL JUSTICE

JUSTICE40

A WHOLE-OF-GOVERNMENT INITIATIVE

Leveraging Justice40 Tools and Data To Improve Your Community 9.8.2022

Janice T. Booher, MS JJLBooher@comcast. Director RAC Civic Engagement and Training

Leah Booher, MSLIS LBooher2016@gmail.com RAC Information Manager

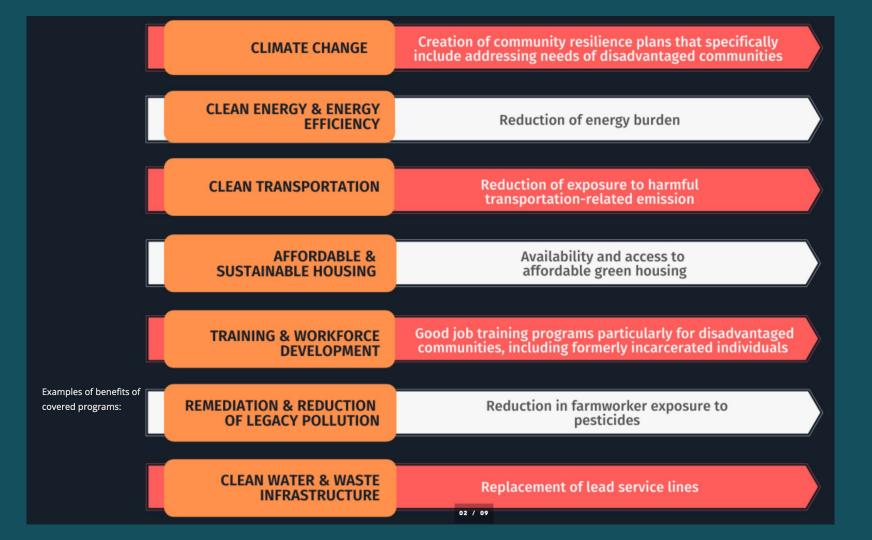


About Justice40

On January 27, 2021, President Biden signed Executive Order 14008, which tasked a group of executive branch officials with developing recommendations for ensuring that 40% of the overall benefits of federal investments in climate-related programs flow to disadvantaged communities – the Justice40 Initiative (J40I). The J40I does not include specifically earmarked funds but is rather a "whole-of-government approach" to advancing towards environmental justice and economic inclusion.

Sec. 223. Justice40 Initiative. (a) Within 120 days of the date of this order, the Chair of the Council on Environmental Quality, the Director of the Office of Management and Budget, and the National Climate Advisor, in consultation with the Advisory Council, shall jointly publish recommendations on how certain Federal investments might be made toward a goal that 40 percent of the overall benefits flow to disadvantaged communities. The recommendations shall focus on investments in the areas of clean energy and energy efficiency; clean transit; affordable and sustainable housing; training and workforce development; the remediation and reduction of legacy pollution; and the development of critical clean water infrastructure. The recommendations shall reflect existing authorities the agencies may possess for achieving the 40-percent goal as well as recommendations on any legislation needed to achieve the 40-percent goal.





Around \$355 billion of the BIL investment over the next few years is related to projects that could fall under the reach of the Justice40 initiative (i.e. tied to clean energy and energy efficiency; clean transit; affordable and sustainable housing; training and workforce development; the remediation and reduction of legacy pollution; and the development of critical clean water infrastructure). Bipartisan Infrastructure Law Investments

\$355 Billion

(247 funding opportunities)

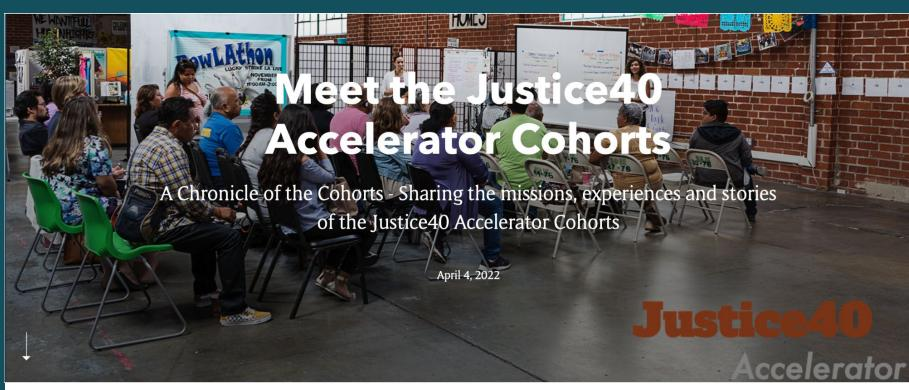
Justice40 Initiative

Adapted from guidebook data available at https://www.whitehouse.gov/build/. Relevance for J40 was gathered from looking at program description.



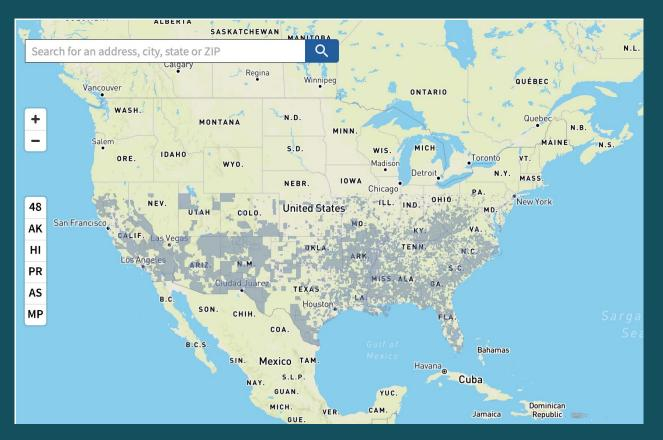
Of the subset of funding related to Justice40 in the Bipartisan Infrastructure Law, approximately \$36.4 billion (through 62 projects) is eligible for non-profits or community organizations to apply for.

> Adapted from guidebook data available at https://www.whitehouse.gov/build/. Applicability to cohort members was determined by looking at application eligibility.



Through a **12-month cohort experience**, the <u>Justice40 Accelerator</u> supports climate and environmental justice organizations in building their capacity, partnerships, and readiness to access government funding to implement community-designed solutions.

The CEJST: Climate and Economic Justice Screening Tool

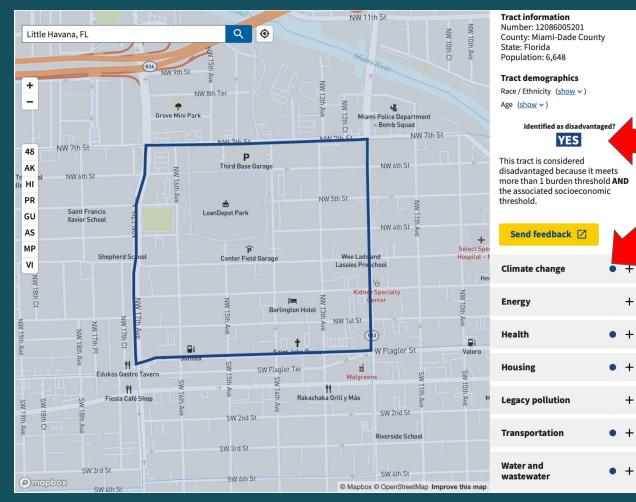


Use the map to see communities that are identified as disadvantaged.

The map uses publicly-available, nationally-consistent datasets.

Learn more about the methodology and datasets that were used to identify disadvantaged communities in the current version of the map on the <u>Methodology &</u> <u>data</u> page.

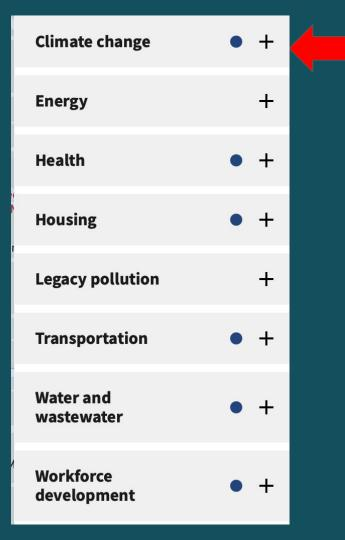
Justice40 Census Tracts



This Census Tract is identified as disadvantaged

It meets the burden for the 5 categories that have a blue dot next to the plus sign:

Climate Change Health Housing Transportation Water and wastewater



Climate change Click + for Data Detail Expected agriculture loss rate missing data Economic loss to agricultural value resulting from natural hazards each year **Expected building** 63rd loss rate not above 90th percentile Economic loss to building value resulting from natural hazards each year 43rd Expected population loss rate not above 90th percentile Fatalities and injuries resulting from natural hazards each year Projected flood risk 97th Projected risk to above 90th percentile properties from projected floods, from tides, rain, riverine and storm surges within 30 years **Projected wildfire** 33rd risk not above 90th percentile Projected risk to properties from wildfire from fire fuels, weather, humans, and fire movement in 30 years AND Low income 98th above 65th percentile People in households where income is less than or equal to twice the federal poverty level, not including

Data Limitations

- The United States and the District of Columbia currently have
 25/25 (100%) possible parameters to determine Justice40 categories.
- In the CEJST, Puerto Rico currently has 6/25 (~25%) and the American Samoa and Northern Mariana Islands currently has 4/25 (~16%) of possible parameters to determine Justice40 categories.
- These datasets have varying years of collection. Please see the year column in this <u>spreadsheet</u> for more information.

Data Used to Determine Eligibility for Justice40 Categories

Category	EPA	NATA/ EPA	ACS	HUD	DOT	EERE	OAR	FEMA	CDC
Reduction and remediation of legacy pollution	Yes		Yes						
Critical clean water and wastewater infrastructure	Yes		Yes						
Affordable and sustainable housing			Yes	Yes					
Clean transit	Yes	Yes	Yes		Yes				
Clean energy and energy efficiency	Yes		Yes			Yes	Yes		
Climate change			Yes					Yes	
Health burdens			Yes						Yes
Training and workforce development			Yes						

Justice40 Tools

- Data Methodology from CEJST Map
- <u>Climate and Economic Justice Screening Tool Justice 40 Map</u>
- Justice 40 Data Attribution Spreadsheet

Featured Funding Opportunities

	Opportunity name	Date Due 🕚	Status	Grant Type	Focus Area	Region 0	Agency / Founda
STATUS Count 17							
Open - Closing Soon!							
1			Open				
2	Drawdown Georgia Climate Solutions & Equity Grant		Open	State	Natural Resources - R	Georgia	
3	Finance of America (FOA) Cares	8/31/2022	Open	Philanthro	-Human Services Yout	All States	
4	Healing Starts Here	8/31/2022	Open	Philanthro	-Equity Training/Leade	All States	New Pluralists
5	Nasdaq Quarterly Grant Program	8/31/2022	Open	Philanthro	Workforce Developme	All States	
6	United Company Foundation		Open	Philanthro	Sustainable Housing A	All States	United Conpany F
7	The JEM Project		Open	Philanthro	Education Natural Reso	All States	
8	Electric or Low-Emitting Ferry Pilot Program		Open	Federal	Green Infrastructure	All States	
9	Sacred Spaces Clean Energy Grant		Open	Public-Priv	Energy Efficiency / W	Michigan	
10	2022 Tribal Transportation Program Safety Fund	9/15/2022	Open	Federal	Transportation -Techn	i All States	
11	Building Resilient Infrastructure and Communities	9/16/2022	Open	Federal	Resilience Hubs Climat	California	
12	Environmental Justice Data Fund (EJDF or "the Fund")	9/16/2022	Open	Philanthro		All States	EJDF
13	San Francisco Bay Water Quality Improvement Fund (SFBWQIF) (9/20/2022	Open	Federal		California	U.S. Environment.
14	Park Foundation	9/23/2022	Open	Philanthro	Water	All States	Park Foundation
15	Infrastructure and Capacity Building Challenge Grants	9/27/2022	Open	Federal	Historic Preservation	All States	National Endowm.
16	6 Coastal Program		Open	Federal	-Wildlife Natural Resou		DOI NFWF
17	Sea Duck Joint Venture FY23 Competitive Grants	9/30/2022	Open	Federal	-Wildlife	All States	DOI
STAT	US						
Count 28							
18	Community Facilities Direct Loan & Grant Program (Rural)		Open				USDA
19	19 On-Farm Conservation Innovation Trials		Open	Federal	Agriculture / Food Sys		USDA
20	20 Railroad Crossing Elimination Grant Program		Open	Federal	Transportation Green	All States	

Justice40 Initiative Covered Programs List

April 21st, 2023

Version 1.4

LINK

